



Results Presentation 1Q 2020 May 26, 2020

Disclaimer



This presentation contains statements that are forward-looking within the meaning of Section 27A of the Securities Act of 1933, as amended (the "Securities Act"), and Section 21E of the Securities Exchange Act of 1934, as amended. Such forward-looking statements are only predictions and are not guarantees of future performance. All statements other than statements of historical fact are, or may be deemed to be, forward-looking statements. Forward-looking statements include, among other things, statements concerning the potential exposure of TGI, its consolidated subsidiaries and related companies to market risks and statements expressing management' expectations, beliefs, estimates, forecasts, projections and assumptions. These forward-looking statements are identified by their use of terms and phrases such as "anticipate", "believe", "could", "estimate", "expect", "intend", "may", "plan", "objectives", "outlook", "probably", "project", "will", "seek", "target", "risks", "goals", "should" and similar terms and phrases. Forward-looking statements are statements of future expectations that are based on management's current expectations and assumptions and involve known and unknown risks and uncertainties that could cause actual results, performance or events to differ materially from those expressed or implied in these statements. Although TGI believes that the expectations and assumptions reflected in such forward-looking statements are necessarily speculative and subject to substantial uncertainty, and as a result, TGI cannot guarantee future results or events. TGI does not undertake any obligation to update any forward-looking statement or other information to reflect events or circumstances occurring after the date of this presentation or to reflect the occurrence of unanticipated events.





1 Key Updates

2 Financial and Operational Performance

Investment Projects

4 Management of Covid-19

5 Questions & Answers









1 Key Updates



Financial Performance



Activation of transportation contracts signed for Cusiana Phase IV



Dividends decree of COP\$371.709 mm



S&P maintained rating at BBB-, revised outlook from stable to negative, in line with the action on the sovereign and the parent company



Subsequent events to the quarter: Fitch Ratings affirmed BBB rating, with stable outlook, reflecting the strong linkage with the parent company. Advance dividend payment

Strategic Performance



Realignment of 2020 joint agenda TGI - Naturgas



Action plan to increase the level of customer satisfaction



Contingency plans, customer management protocols and integrated reactivation plan, within the COVID-19 framework (continuous)

Operational Performance



Puerto Romero - Vasconia Loop (Cusiana Phase IV): entry into operation Jan-20



Cantagallo Industrial Zone Branch: entry into operation Jan-20

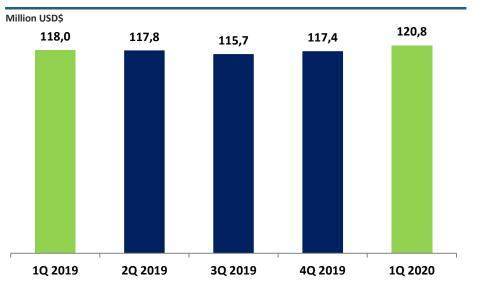




2 Financial and Operational Performance



Revenues

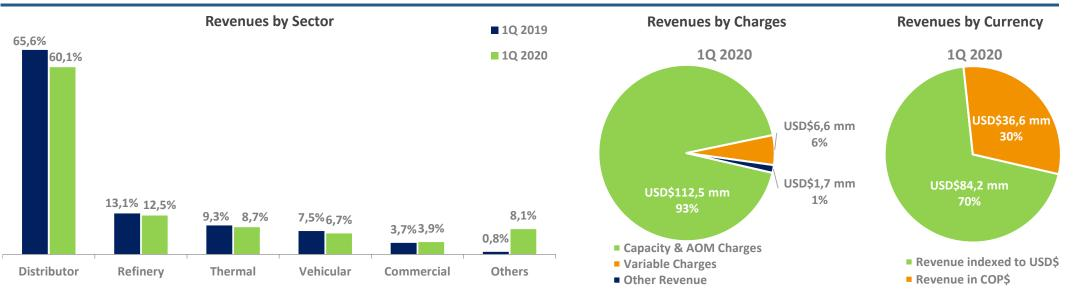


Revenues Breakdown



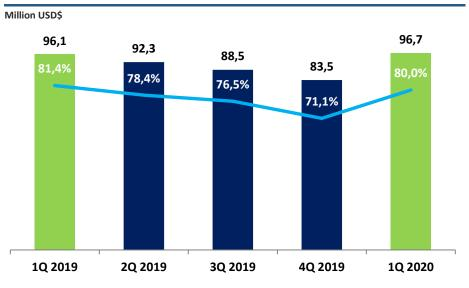
TGI grows its revenues in 1Q 2020

- 1Q 2020 vs. 1Q 2019: +USD\$2,8 mm (+2,4%):
 - Entry into operation of Puerto Romero Vasconia Loop (Cusiana Phase IV): +USD\$7,1 mm
- ✓ Complementary services: +USD\$900 thousand (+113,7%)
- Variable charges decreased due to greater use of the fixed portion of contracts
- Higher average TRM affected negatively AO&M charges expressed in USD\$
- Revenues by Sectors:
- Distributor, Refinery and Thermal: 81,2% (88,0% in 1Q 2019)
- Growth of Others due to higher demand of industries



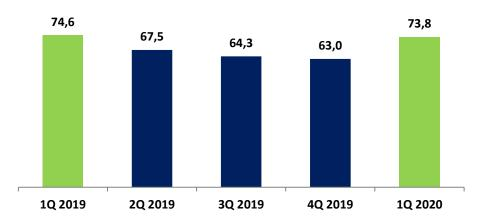
8

EBITDA & EBITDA Margin



Operating Income

Million USD\$



Sustainable and profitable results

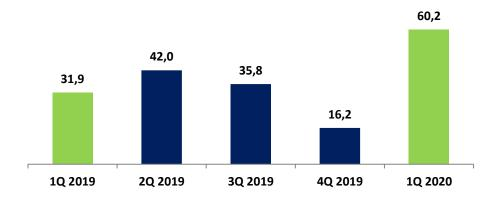
- EBITDA
 - ✓ 1Q 2020 vs. 1Q 2019: +USD\$602 thousand (+0,6%) and margin of 80,0%

Operating Income

- ✓ 1Q 2020 vs. 1Q 2019: -USD\$772 thousand (-1,0%) and margin of 61,1%
- Net Income
 - 1Q 2020 vs. 1Q 2019: +USD\$28 mm (+88,7%) and margin of 49,9%

Net Income

Million USD\$

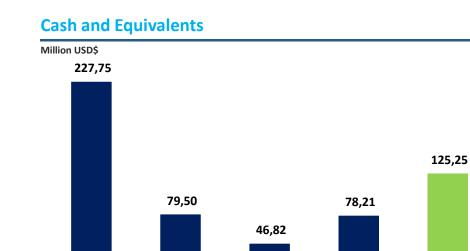


Capital Structure

- S&P maintained rating at BBB-, revised outlook from stable to negative, in line with the action on the sovereign and the parent company (27-mar)
- Fitch Ratings affirmed BBB rating, with stable outlook, reflecting the strong linkage with the parent company (3apr)
- USD\$4,2 mm amortization of Leasing Renting
- Improvement of debt ratios:
- ✓ Total gross debt/EBITDA to 3,1x (3,5x in 1Q 2019)
- ✓ EBITDA/Financial expenses to 5,2x (3,8x in 1Q 2019)

Liabilities | Equity



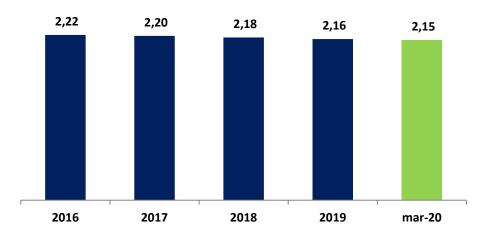


2017



PPE

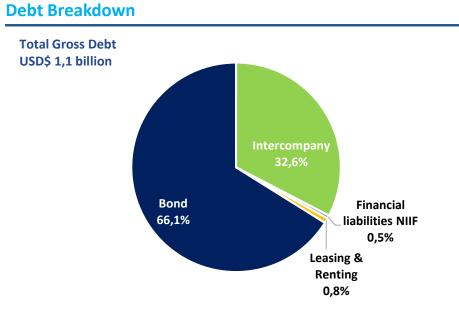
2016



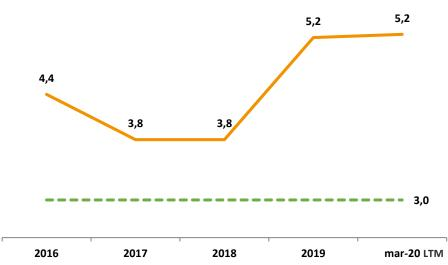
2018

2019

mar-20

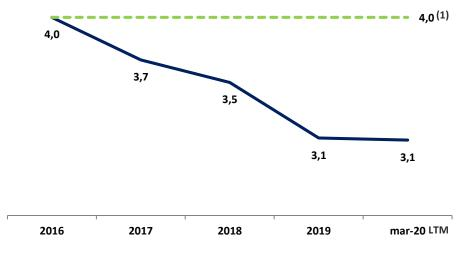


EBITDA / Financial Expenses

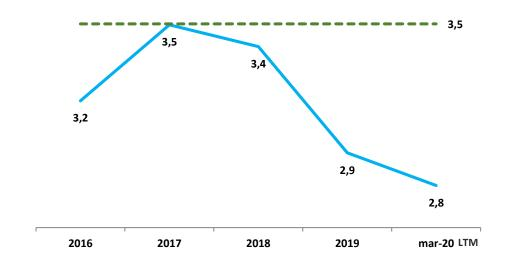


(1) Reasonable indebtedness limit

Total Gross Debt / EBITDA



Total Net Debt / EBITDA



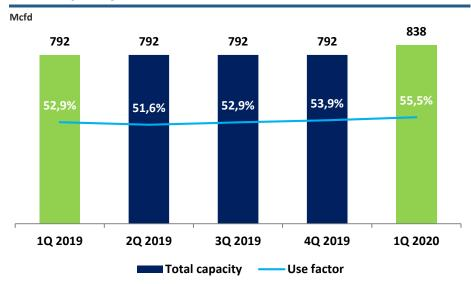


2 Operational Performance

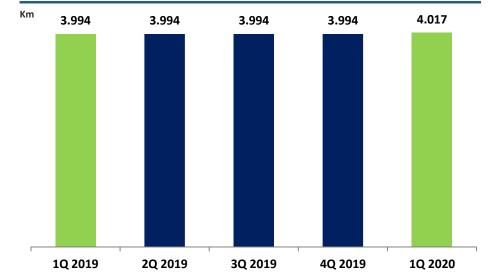
Average Mcfd 466 470 491 484 501 10 2019 20 2019 30 2019 40 2019 10 2020

Total Capacity

Transported Volume



Gas Pipelines Length



Firm Contracted Capacity

Mcfd

 712
 712
 713
 712
 90%

 90%
 90%
 90%
 90%
 91%

 90%
 90%
 90%
 90%
 91%

 10
 20
 20
 2019
 30
 2019
 40
 2019
 10
 2020

 Firm contracted capacity
 —% of total capacity





3 Investment Projects



3 Investment Projects in Execution

Project	Description	Total project investment	Status
Cusiana Phase IV	 Increase the natural gas transportation capacity by 58 Mcfd between Cusiana and Vasconia. Construction of 38,5 Km of loops of 30" in diameter Expansion of the Gas Compression Station of Puente Guillermo Modifications to the Gas Compression Stations of Miraflores and Vasconia 	~\$ 92,3 mm	 Total Capex executed to date – USD\$61,9 mm Total Capex executed 1Q 2020 – USD\$4,6 mm Physical Progress of Project – 84,8% Estimated start of operations: Puente Guillermo Station: 17 Mcfd – 2Q 2018 Loop Puerto Romero – Vasconia: 46 Mcfd – 1Q 2020 Loops Puente Guillermo – La Belleza and El Porvenir – Miraflores: 12 Mcfd – 3Q 2020*
Replacement of Branches	 Replacement of 4 branches for reaching their regulatory useful lifespan in accordance with resolution CREG 126 of 2016 and 1 branch by mutual agreement: Branch Yarigüíes - Puerto Wilches Branch - Pompeya Branch Z. Industrial Cantagallo – Cantagallo Branch Cantagallo – San Pablo Branch Galán – Casabe – Yondó 	~\$ 11,6 mm	 10tal CAPEX executed to date – USD\$8,7 mm 10tal CAPEX executed 1Q 2020 – USD\$1,1 mm Physical Progress of Project – 86,3% Estimated start of operations: Branch Yarigüíes – Puerto Wilches: 4Q 2019 Branch Pompeya: 4Q 2019 Z. Industrial Cantagallo – Cantagallo: 1Q 2020 Branch Cantagallo – San Pablo: 1Q 2020 Branch Galán – Casabe – Yondó: 2Q 2020*

3 TGI Outlook

New opportunities



The following IPAT projects are first choice for TGI, according to current resolutions:

- Loop Mariquita Gualanday
- Yumbo Mariquita Bidirectionality
- Compressor Project. Jamundi Branch -Downstream (Pradera Node)
- Barrancabermeja Ballena Bidirectionality

Ministry of Mines and Energy is updating the Plan

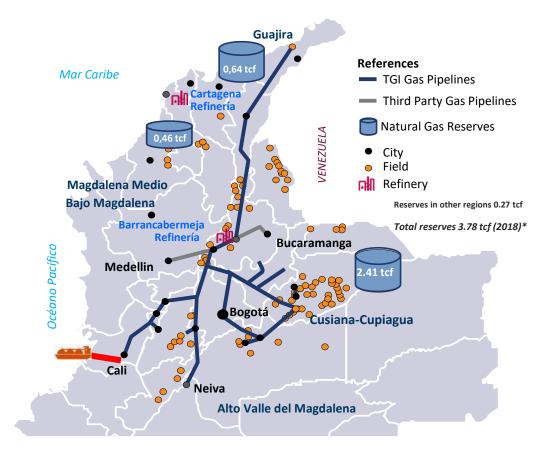


TGI is waiting for the publication of the final terms of reference of the following project to determine its participation:

- Pacific Regasification Plant
- Buenaventura Yumbo Gas pipeline

Resolution of the Ministry (in consultation) foresees entry into operation of the Plant for September 2023 and January 2024 for the gas pipeline

Gas pipeline network⁽¹



Source: Unidad de Planeación Minero Energética - Agencia Nacional de Hidrocarburos

(1) Has access to the three main gas production fields, Guajira and Cusiana-Cupiagua * Total reserves 2019 of 3,15 tcf according to Ministry of Mines and Energy





Identification of risks, measures and impacts



Risk	Situation	Measures and Impacts
People	Possible impact on the health of employees, contractors and suppliers. Mandatory Isolation Measure. Guidelines and biosecurity measures by the government.	Design and assurance of all Biosafety Protocols. 15 operators on site ensuring the provision of the service. The rest of the employees working from home. No case of COVID-19 was reported in collaborators.
Demand, Government & Regulation	Gas demand drops by approx. 25%. Transitional regulatory measures derived from the situation in order to seek for relief of end users and the industry.	CREG Res.042 on contract review - revenue decrease of 8-12% vs. plan (transitory commercial policy). Res. 060 on financing for the regulated segment - minimum impact.
Opex & Capex	Suspensions and delays in the development of some maintenance activities and in the schedule of infrastructure projects.	Since May 18, maintenance activities at critical points were resumed. 17 infrastructure projects were suspended. To date, 4 work fronts have been reactivated. Decrease in opex and capex vs. plan.
Others	The Colombian government has been analyzing the possibility of freezing TRM for tariffs calculation.	Development of financial scenarios to understand potential impact. The scenarios contemplate new projections on TRM, inflation and interest rate. 16

Strategies for mitigation of risks and impacts

- The company has a permanent agenda with government and regulatory entities, with the aim of reviewing strategic issues and topics of interest
- Regarding **regulatory changes** that may be generated in the current situation, both TGI and its parent company GEB have held permanent conversations with the relevant authorities, managing the best results for all the Group companies and their respective sectors

Execution Strategies

Projects

 Following the measures of the WHO and the National Government, a Reactivation Protocol for Construction, Operation and Maintenance of Projects, and Administrative Processes, was implemented, which includes a protocol for relationship with communities, territorial and regional entities

- Our operations have continued to provide **100% availability**, fulfilling the commitment to society in these difficult times we are experiencing
- Priority maintenance operations have continued, guaranteeing the provision of basic and critical services for all populations
- Due to the temporary suspension of some projects in execution and the deferral of investments, financial and operational measures have been taken to have the least possible impact
- The execution of different projects has been resumed with **biosafety protocols**



Scenarios, assumptions and possible impacts

3 months

Gas demand drops, but recovers in the second semester of 2020. The special guidelines that impact revenues cease from July 2020. Impact on revenues up to -8% vs. plan.

Accounts receivable provision levels are acceptable and contracts with clients have been successfully negotiated

Costs and expenses are reduced by up to 10% vs. plan. **Deferral of some investments.**

Proven access to national financial markets. However, no financing needs are visualized.

6 months

The special guidelines that impact revenues cease from October 2020. Impact on revenues up to -12% vs. plan.

Accounts receivable provision levels are acceptable and contracts with clients have been successfully negotiated

Costs and expenses are reduced by up to 10% vs. plan. **Deferral of some investments.**

Proven access to national financial markets. However, no financing needs are visualized.





5 Questions & Answers



Investor Relations

For further information about TGI, please contact any of the Investor Relations team members





www.tgi.com.co www.grupoenergiabogota.com/inversionistas



For restricted use by GRUPO ENERGÍA BOGOTÁ S.A. ESP. All rights reserved. No part of this presentation may be reproduced or used in any manner or by any means without the express authorization of GRUPO ENERGÍA BOGOTÁ S.A ESP.

